




New inverter compressor technology

- Compressor and inverter both designed by Daikin
- ✓ Inverter integral to the compressor body
- ✓ Inverter refrigerant cooled
- ✓ VVR = Variable Volume Ratio for optimized efficiency
- ✓ Enlarged discharge port and suction side for reduced refrigerant pressure drop
- ✓ New optimized compressor motors

Today, Daikin is leading the way towards more efficient and cost-effective comfort solutions. All Daikin products - residential and commercial as well as industrial - are seasonal efficient, they all reduce energy and costs in a smart way.

Daikin chillers

The Daikin Group has a long worldwide experience in the design and manufacturing of screw chillers, enhancing the inverter technology for all those applications that require remarkable load variations during the year. Daikin chillers are assembled and factory tested before shipment, controls are pre-wired, adjusted and tested to offer almost a plug&play unit even for high cooling capacities. A special attention is also dedicated to provide the maximum serviceability so to ease the maintenance operations on site.



Leading-edge chiller solutions

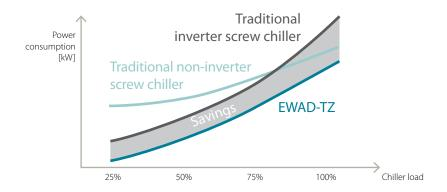
The new Daikin inverter screw compressor at the heart of the EWAD-TZ chiller range (170 to 710 kW) reflects Daikin's commitment to developing highly efficient systems without compromising on reliability and performance. By installing these advanced chillers, business owners can benefit from significant carbon savings and reduce the impact of rising energy prices.

→ Best full load and part load efficiencies

Daikin inverter screw chillers can deliver precise control of comfort and process cooling, particularly where there are high variations in load, so excellent part load efficiency is vital. EWAD-TZ is the first inverter driven unit to provide **top performances** under all working conditions: incomparable efficiency at part load with **ESEER up to 5.73*** and top efficiency values at full load with **EER up to 3.57*.**

These performances are achieved by:

- New inverter compressor technology optimized in every single aspect
 Inverter screw compressors run most efficiently at partial loads, using only the power necessary to match the load required.
 Traditional inverter driven units deliver high part load efficiencies but can suffer when running at full load. The new Daikin compressor eliminates this negative effect by employing variable volume ratio (VVR) technology combined with an inverter.
- New control software with Dynamic Condensing Pressure Management and Innovative Economizers Control logic.
 Thanks to this, the chiller controller adjusts the condensing pressure setpoint to minimize the overall chiller power input.
 This results in an efficiency optimization from using the most efficient working point (or set point) for the unit at any ambient temperature.



High efficiency components as Daikin designed condenser coils, the latest technologies for shell & tube and plate to plate evaporators and in-house designed optimized fans technology.

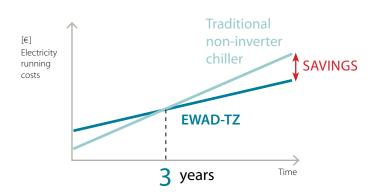
^{*}Values in compliance with Eurovent EN14511-3:2011, gross values ESEER up to 6.00 and EER up to 3.6 calculated at nominal conditions (water temperatures 12/7°C and condenser inlet air temperature 35°C)



→ Rapid payback relative to traditional non-inverter chiller

Comfort cooling application:

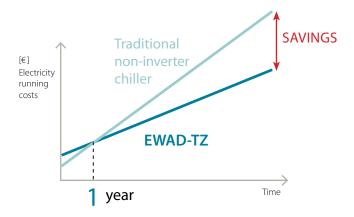
Return on investment within 3 years



Based on: 1,500 working hours/year industrial electricity price = 0.17€/kWh design conditions 12/7°C evaporator and 35°C ambient

Process cooling application:

Return on investment within 1 year



Based on: 5,000 working hours/year industrial electricity price = 0.17€/kWh design conditions 12/7°C evaporator and 35°C ambient

→ High performance combined with unrivaled reliability

Chillers and compressors have been subject to intensive testing in Daikin factories and in selected job-sites even at extreme working conditions. Performances, acoustic, endurance and vibration tests ensuring the best technical solution and the most enjoyable chiller experience.

→ Compact design

The compact design of EWAD-TZ means you get the equivalent cooling capacity of a non-inverter unit but with better efficiency and the same physical footprint

The new series has been designed to need the minimum installation space. In particular, the highly efficient compressor with its integral inverter allows us to mount more compact heat exchangers in the frame and, combined with the use of a compact control panel, more power is delivered from a reduced footprint.



→ Extensive option list

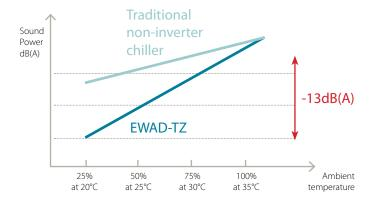
Including:

- Rapid restart, this is ideal for those applications in which a loss of cooling would be critical to catastrophic, for example data centres, health care facilities, and process cooling applications. In these cases, should a power failure occur the chiller equipment must be restored as fast as possible to restore the cooling supply. The Daikin rapid restart option enables the chiller to restart within 30 seconds of the power being restored and reach full-load cooling capacity in less than 6 minutes.
- Smart energy meter this option, combined with the Modbus RS485 communication module, enables you to remotely monitor the energy usage in real time and adjust it accordingly
- > VFD pumps variable frequency pumps can be used to optimise the working efficiency of the chiller and thus maximise the energy savings.
- Refrigerant leak detection a leak in the refrigerant system not only reduces the efficiency of the chiller but is environmentally harmful and potentially costly. Our refrigerant leak detector option will provide rapid advanced warning of trouble so that it it can be fixed before it causes loss

→ Silent operation for sound sensitive projects



As nothing is more disturbing to our comfort than the sound of machinery, our new series has been specially engineered with sound sensitive environments in mind. Sound power levels at full load operating conditions are down to **86 dB(A)** and even lower at part load conditions by the use of a unique fan design incorporating variable fan velocity and additional vibration damping combined with a new inverter driven compressor with a variable frequency. All this results in the lowest possible sound levels, which makes this unit ideal for noise sensitive installations.



EWAD-TZPS/PR					190	225	250	270	295	320	345	380	415	460	505	560	600	645		
Cooling capacity	Nom.			kW	185	221	247	271	294	316	339	369	418	452	495	554	598	639		
Power input	Cooling	Nom.		kW	52.7	64.9	69.2	77.4	85.1	94.4	102	110	123	134	146	168	183	200		
Capacity control	Method				Stepless															
, ,	Minimum capacity			%	33.3	28.6	33.3	30.8	28.6	26.7	18.2	16.7	15.4	14.3	16.7	15.4	14.3	13.3		
EER					3.52	3.41	3.57	3.50	3.45	3.35	3.34	3.36	3.38	3.39	3.38	3.30	3.28	3.20		
ESEER					5.50	50 5.45 5.73 5.66 5.65 5.62				5.46	5.47	5.59	5.61	5.67 5.62 5.53			5.53			
Dimensions	Unit HeightxWidthxDepth			mm	2,222x2,2	58x3,218		2,22	2x2,258x4	,117 2,222x2		2,222x2,2	58x5,015	2,222x2,258x5		,917 2,222x2,258x6,		258x6,817		
Weight (PS)	Unit k			kg	2,436	2,565	2,810	2,815	3,026	3,031	4,290	4,517	4,764	5,007	5,241	5,269	5,489	5,591		
	Operation weight		kg	2,536	2,591	2,962	2,967	3,076	3,080	4,460	4,687	5,034	5,277	5,511	5,524	5,744	5,838			
Weight (PR)	Unit			kg	2,533	2,662	2,908	2,913	3,124	3,128	4,485	4,712	4,960	5,203	5,436	5,465	5,685	5,786		
	Operation weight			kg	2,633	2,688	3,060	3,065	3,173	3,178	4,655	4,882	5,230	5,473	5,706	5,720	5,940	6,033		
Water heat	Туре					Р	late heat	exchange	r			Single pass shell & tube								
exchanger	Water volume I			I	24	26	3	9	5	0	1	70		270			255			
	Nominal water flow	Cooling		I/s	8.9	10.6	11.8	13.0	14.0	15.1	16.2	17.7	20.0	21.6	23.7	26.5	28.7	30.6		
	Nominal water pressure drop	Cooling	Total	kPa	20	23	18	20	18	21	34	41	30	35	26	39	44	50		
Compressor	Туре				Inverter driven single screw compressor															
	Quantity				1										2					
Fan	Type				Direct propeller															
	Quantity					5			8			10		12		14				
Sound power level (PS)	Cooling Nom. dBA			dBA		9	96		97					99		100				
Sound power level (PR)	R) Cooling Nom. dBA					87 88 89 90														
Refrigerant	Туре										R-1	34a								
	Circuits Quantity				1 2															

Cooling only << Gold >> High efficiency*

EWAD-TZXS/XR				180	220	265	290	330	360	380	410	440	490	540	580	630	690		
Cooling capacity	Nom.		kW	180	216	265	288	332	360	366	407	441	490	536	577	629	682		
Power input	Cooling Nom.		kW	56.1	68.4	84.6	89.8	106	113	116	128	139	156	169	185	201	216		
Capacity control	Method	Stepless																	
cupacity control	Minimum capacity %			33.3	28.6	30.8	28.6	25.0	23.5	16.7	15.4	14.3	16.7	15.4	14.3	13.3	12.5		
EER //				3.20	3.16	3.14	3.21	3.14	3.18	3.16				3.12 3.16					
ESEER				5.02	5.09	5.10	5.16		23			5.05	5.02	5.18	5.15	5.			
Dimensions	Unit	mm	2.270x1.224x4.361		224x5,261	2,222x2,258x3,218		2,222x2,258x4,117		5.10	2,222x2,258x5,0								
Weight (XS)	Unit HeightxWidthxDepth Unit		kg	2,060	2,304	2.434	2,582	2,986	3.039	4,247	4,321		4.706	4,882	5,185	5.275	5,588		
Weight (A3)	Operation weight			2,000	2,404	2,586	2,734	3,035	3,088	4,417	4,479		4,864	5,152	5,455	5,537	5,843		
W-: (VD)	Unit	kg																	
Weight (XR)			kg	2,158	2,402	2,532	2,679	3,084	3,136	4,442	4,516		4,901	5,077	5,381	5,471	5,783		
	Operation weigh	kg	2,178	2,502	2,684	2,831	3,133	3,186	4,612	4,674		5,059	5,347	5,651	5,733	6,038			
Water heat	Туре						exchange				Single pass shell & tube 170								
exchanger	Water volume I			20	24	3	9	5	0	170	158			2	270		255		
	Nominal water flow	Cooling	l/s	8.6	10.4	12.7	13.8	15.9	17.2	17.5	19.5	21.1	23.5	25.7	27.6	30.1	32.7		
	Nominal water pressure drop	Cooling Total	kPa	24	25	19	22	23	26	40	41	48	56	30	34	44	57		
Compressor	Type	Inverter driven single screw compressor																	
	Quantity	1 2																	
Fan	Type	Direct propeller																	
	Ouantity			4		5	6		8		10		1		2	14			
Sound power level (XS)	Cooling	, , , , , , , , , , , , , , , , , , , ,		96	97	96	97	98				100	g	19	10	00	101		
Sound power level (XR)		Nom.	dBA			39		91		9	92		93	94	10	00	101		
Refrigerant	Type	8-134a																	
gerane	Circuits Ouantity			1			1			"	, .u			2					
	Quantity				1 2														

Cooling only << Silver >> Standard efficiency*

EWAD-TZSS/SR				170	205	235	270	320	365	370	415	465	500	540	590	640	710	
Cooling capacity	Nom.		kW	170	205	229	268	317	365	366	412	463	499	536	589	640	710	
Power input	Cooling Nom.		kW	62.2	72.5	79.1	96.0	116	133	134	145	164	178	190	217	235	267	
Capacity control	Method	Stepless																
	Minimum capacity %			33.3	28.6	33.3	28.6	25.0	22.2	15.4	14.3	16.7	15.4	14.3	13.3	12.5	11.1	
EER					2.83	2.90	2.79		2.74		2.85	2.83	2.80	2.82	2.72	2.73	2.66	
ESEER					4.61	4.67	4.64	4.67	4.65	4.61	4.73	4.81	4.82	4.75	4.79	4.75	4.71	
Dimensions	Unit HeightxWidthxDepth		mm	2,270x1,224x3,461	2,270x1,2	224x4,361	2,270x1,2	224x5,261	2,270x2,258x3,218	2,222x2,258x3,218	2,22	2x2,258x4	1,117	2,22	2x2,258x5	5,015	2,222x2,258x5,91	
Weight (SS)	Unit kg			1,898	1,977	2,083	2,478	2,444	2,756	3,906	4,256	4,426	4,481	4,709	4,892	4,969	5,291	
	Operation weight		kg	1,915	2,077	2,183	2,504	2,596	2,806	3,995	4,426	4,590	4,645	4,873	5,162	5,231	5,553	
Weight (SR)	Unit kg			1,996	2,075	2,181	2,576	2,541	2,854	4,101	4,452	4,621	4,676	4,904	5,087	5,164	5,486	
	Operation weight		kg	2,013	2,174	2,280	2,602	2,693	2,903	4,190	4,622	4,785	4,840	5,068	5,357	5,426	5,748	
Water heat	Type			Plate heat exchanger							Single pass shell & tube							
exchanger	Water volume	I	17	2	24	26	39	50	89	170	164 270			2	262			
	Nominal water flow	Cooling	I/s	8.1	9.8	11.0	12.8	15.1	17.4	17.5	19.7	22.1	23.9	25.6	28.2	30.6	34.0	
	Nominal water pressure drop	Cooling Total	kPa	25	24	29	33	26	27	36	50	33	37	43	36	47	57	
Compressor	Туре	Inverter driven single screw compressor																
	Quantity	1 2																
Fan	Туре	Direct propeller																
	Quantity		3	3 4		5		6		8			10			12		
Sound power level (SS)	Cooling	Nom.	dBA	96	97	96	97	98	101	99	100	9	9	10	00	101	104	
Sound power level (SR)	Cooling Nom. dBA				8	39		90		92 93 95								
Refrigerant	Type							R-1:	34a									
	Circuits Ouantity			1 2														

The present leaflet is drawn up by way of information only and does not constitute an offer binding upon Dalkin Europe N.V. Dalkin Europe N.V. has compiled the content of this leaflet to the best of its knowledge. No express or implied warranty is given for the completeness, accuracy, reliability or fitness for particular purpose of its content and the products and services presented therein. Specifications are subject to change without prior notice. Dalkin Europe N.V. explicitly rejects any liability for any direct or indirect damage, in the broadest sense, arising from or related to the use and/or interpretation of this leaflet. All content is copyrighted by Dalkin Europe N.V.









Daikin Europe N.V. participates in the Eurovent Certification programme for Liquid Chilling Packages (LCP), Air handling units (AHU) and Fan coil units (FCU), Check ongoing validity of certificate online: www.eurovent-certification.com or using: www.certiflash.com

Daikin products are distributed by:

FSC

ECPEN14-420

